# 2021-2022 i-Ready Growth



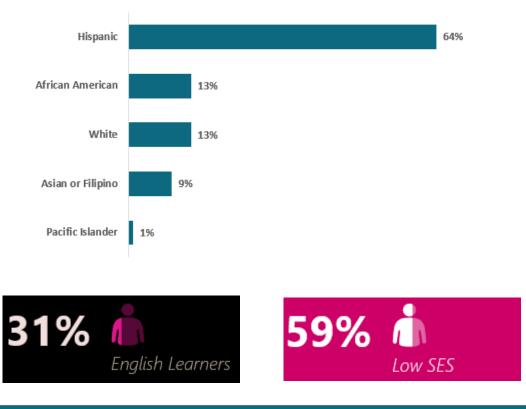


## Students Assessed on i-Ready Reading and Math

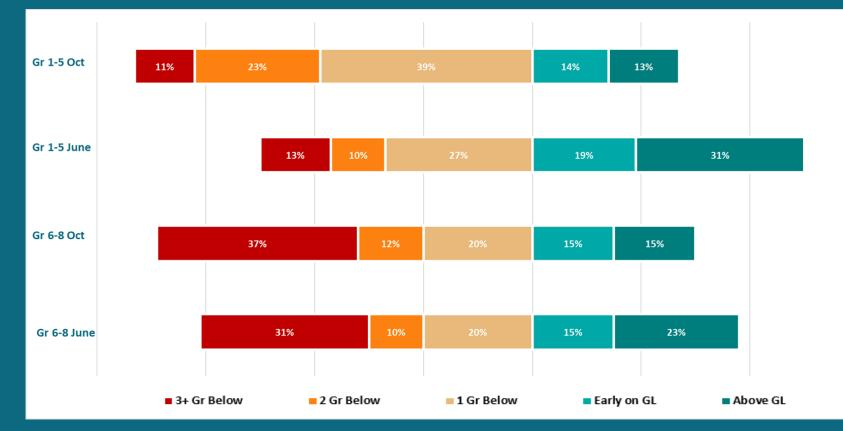
**Both Diagnostic Exams** Reading: 39947 40380 Math: **Diagnostic 1** 111 37,722 OCT **Diagnostic 2** 111 FEB 37,163 **Diagnostic 3** 111

41,247

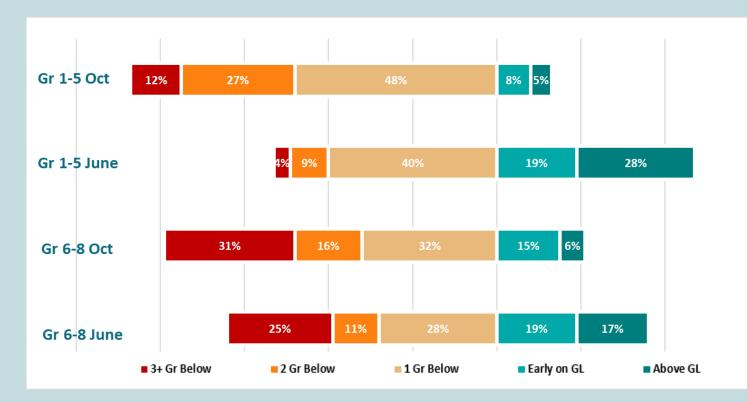
JUN



#### i-Ready Overall Placements Reading by Level



#### i-Ready Overall Placements Math by Level

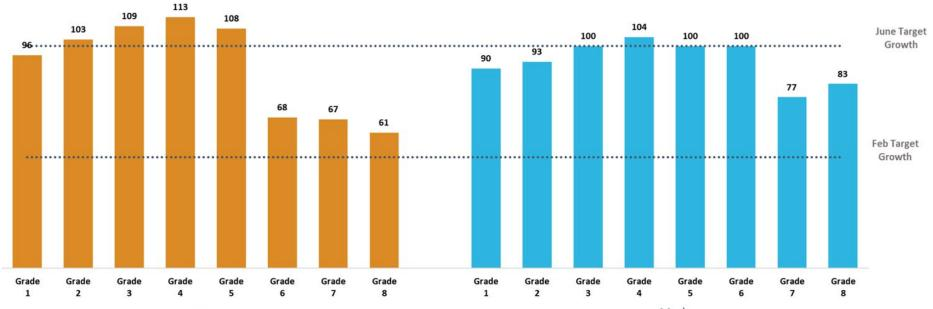


#### All grade levels had anincrease in percent of students on & abovegrade levelin both Readingand Math

Subject		Grade							
		1	2	3	4	5	6	7	8
	Reading: Oct - Feb	+16	+15	+13	+9	+9	+4	+3	+4
	Reading: Feb - June	+16	+10	+8	+8	+5	+2	+3	+1
+ - × =	Math: Oct - Feb	+15	+13	+15	+18	+15	+11	+6	+8
	Math: Feb - June	+14	+11	+14	+13	+10	+6	+5	+3

#### How much growth was achieved by students?

Median Percent of Typical Growth From October to June



Reading

Math



## Median Growth by Race/Ethnicity: Reading



#### Elementary African American African American Asian Asian Filipino Filipino Hispanic Hispanic Multiple Multiple Pacific Islander Pacific Islander White White . .

Middle School

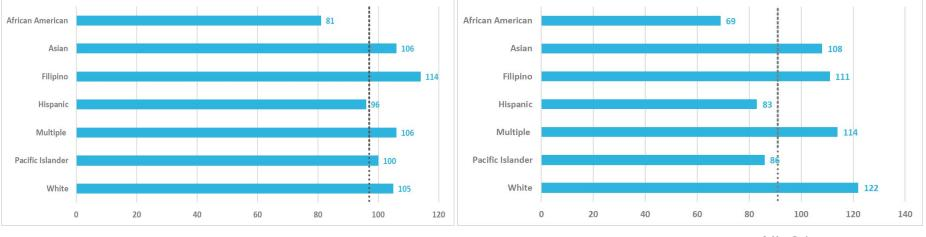
All: 105

All: 67

### Median Growth by Race/Ethnicity: Math



#### Elementary



Middle School

All: 97

All: 91

# 2021-2022 i-Ready Growth



